
OTHER DISORDERS

TIC DISORDERS

Hannah Metzger, Sina Wanderer & Veit Roessner



Hannah Metzger MSc

Clinical child psychologist, Department of Child and Adolescent Psychiatry/ Psychotherapy, Technische Universität Dresden, Germany

Conflict of interest: none declared

Sina Wanderer Dipl-Psych

Department of Child and Adolescent Psychiatry/ Psychotherapy, Technische Universität Dresden, Germany

Conflict of interest: none declared

Veit Roessner MD

Professor of child and adolescent psychiatry, Department of Child and Adolescent Psychiatry/ Psychotherapy, Technische Universität Dresden, Germany

Conflict of interest: none declared

Samuel Johnson, one of the most influential English literary figures, particularly because of his "Dictionary of the English Language" published in 1755, appears to have suffered from Tourette's disorder. Portrait by Joshua Reynolds

This publication is intended for professionals training or practising in mental health and not for the general public. The opinions expressed are those of the authors and do not necessarily represent the views of the Editor or IACAPAP. This publication seeks to describe the best treatments and practices based on the scientific evidence available at the time of writing as evaluated by the authors and may change as a result of new research. Readers need to apply this knowledge to patients in accordance with the guidelines and laws of their country of practice. Some medications may not be available in some countries and readers should consult the specific drug information since not all dosages and unwanted effects are mentioned. Organizations, publications and websites are cited or linked to illustrate issues or as a source of further information. This does not mean that authors, the Editor or IACAPAP endorse their content or recommendations, which should be critically assessed by the reader. Websites may also change or cease to exist.

©IACAPAP 2012. This is an open-access publication under the Creative Commons Attribution Non-commercial License. Use, distribution and reproduction in any medium are allowed without prior permission provided the original work is properly cited and the use is non-commercial. Send comments about this book or chapter to jmreyATbigpond.net.au

Suggested citation: Metzger H, Wanderer S, Veit Roessner V. Tic disorders. In Rey JM (ed), *IACAPAP e-Textbook of Child and Adolescent Mental Health*. Geneva: International Association for Child and Adolescent Psychiatry and Allied Professions 2012.

ics may range from a discrete, hardly noticeable flinching of the eye to a painful, socially incapacitating und subjectively shameful phenomena involving several muscle groups. Those afflicted by tics, as well as their family, may experience substantial suffering due to the symptoms, be it through bullying or to inappropriate response by caregivers resulting in a dysfunctional parent-child relationship. People in the extended environment may also react with irritation, for instance where vocal tics occur in inappropriate settings, such as the cinema or the classroom. On the other hand, some of the people afflicted successfully develop strategies to control their tics and learn to live and cope with them.

Classification usually follows the criteria of the International Classification of Diseases (ICD-10; World Health Organisation, 1996) or the Diagnostic and Statistical Manual of Mental Disorders (DSM-IV; American Psychiatric Association, 1994). Tic disorders are best classified among the neuropsychiatric disorders. Table H.2.1 shows the classification of tic disorders.

Whether a *transient* or a *chronic* tic disorder is present depends on the duration of symptoms: in the case of a transient tic disorder, symptoms last less than 12 months. Transient tic disorders mostly occur in school age children and usually do not require specific treatment.

Diagnosis of Gilles-de-la-Tourette syndrome (or simply Tourette syndrome or disorder) is warranted in cases where several motor tics and at least one vocal tic are present at the same time or have been present in the past. Motor and vocal tics do not have to be present at the same time but should have occurred almost every day over one year at least to warrant the diagnosis. The onset of Tourette syndrome is generally before the age of 18; it rarely occurs for the first time in adulthood.

EPIDEMIOLOGY

It is estimated that 4% to 12 % of all children suffer from tics at some time during their development. Approximately 3%-4% are afflicted by a chronic tic disorder and 1% with Tourette's syndrome (Rothenberger et al, 2007). Children and adolescents are 10 times more likely to suffer from tics than adults (Kerbeshian & Burd 1992). This may be due to the high spontaneous remission rate in younger patients. Boys are afflicted three to four times more often than girls (Freeman, 2007). A familial predisposition has been established (O'Rourke et al, 2011).

Table H.2.1 Classification of tic disorders according to ICD-10 and

DSM-I	V		-
	ICD- 10		DSM - IV
F95.0	Transient tic disorder	307.21	Transient tic disorder
F95.1	Chronic motor or vocal tic disorder	307.22	Chronic motor or vocal tic disorder
F95.2	Combined vocal and multiple motor tic disorder (Gilles-de-la-Tourette syndrome)	307.23	Tourette's disorder
F95.8	Other tic disorder	307.20	Tic disorder NOS (not otherwise specified)
F95.9	Unspecified		



Georges Albert Edouard Brutus Gilles de la Tourette (1857-1904), French neurologist, described the symptoms of the syndrome that bears his name in nine patients in 1884, which he termed "maladie des tics". Gilles de la Tourette had a colourful and eventful life. He was shot in the head in his consulting rooms by a paranoid young woman who had been a patient at the Salpêtrière Hospital claiming she had been hypnotised by him against her will causing her to lose her sanity.

The trial sparked intense public debate over whether hypnosis could be used to induce criminal behavior in otherwise law-abiding citizens.

He died in a psychiatric hospital in Lausanne, Switzerland, where he had been interned probably because of a bipolar illness and syphilis.

Cultural differences

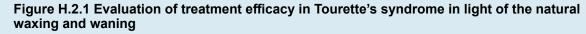
The prevalence of Tourette syndrome is about 1% worldwide (Robertson et al, 2009). However, Tourette syndrome is less likely to occur in some countries. Differences in prevalence across various countries seem partly to reflect the fact that not all follow the same classification system. China, for example, has reported slightly lower prevalence rates; rates appear to be lower among African Americans in the US and occurrence is extremely rare in Sub-Saharan black Africans. Possible reasons for these findings include the implementation of different diagnostic systems, other medical priorities with less likelihood to seek treatment, ethnic and epigenetic differences, genetic and allelic differences in different races and the presence of a mixture of races (Robertson, 2008). By contrast, a cross-cultural review by Staley et al (1997) concluded that demography, family history, clinical features, associated conditions, comorbidity and treatment outcome were basically the same across cultures.

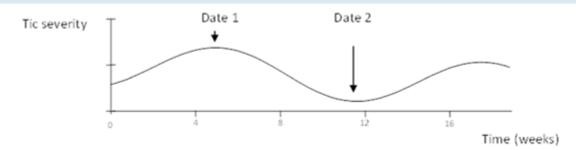
TicSudden, rapid, recurrent, nonrhythmic motor movement or vocalization.

Age at onset and course

Tics generally occur for the first time between the ages of two and 15 years. However, the peak age of onset is between six and eight years. Typically, the first symptom is a simple motor tic in the face, such as eye blinking or grimacing. With time, they spread to shoulders, extremities and torso. Often vocal tics appear two to four years after the start of the motor tics (Leckman et al, 1998).

In most cases tics fluctuate in their location, complexity, type, intensity and frequency. This can be confusing and frustrating for parents of children afflicted by tics. Fluctuations often occur at irregular intervals, approximately every six to 12 weeks, without any apparent reason (Roessner et al, 2004). This changing course is one of the main distinguishing features when differentiating between Tourette syndrome and the abnormal movements found in conjunction with other illnesses, such as dystonia or chorea, which typically do not change or show less accentuated fluctuations.





At date 1 (in which a reduction in tics naturally occurs) a therapeutic intervention is followed by a reduction in tics irrespective of the intervention's potential to increase or not to have an effect on tics. The reduction could be falsely attributed to the intervention when in fact was the result of the tics natural waxing and waning. A therapeutic intervention at date 2 could be followed by an increase in tics despite its potential to reduce tics. The effect of the therapeutic intervention might attenuate the natural waxing of the tics but is biased by the spontaneous increase. This means that a meaningful appraisal of treatment efficacy in Tourette's disorder can only be ascertained in most cases after a long observation period. Source: Roessner et al (2011). Reproduced with permission.

Usually there is a worsening of symptoms during adolescence. As children progresses into young adulthood, tics often go into remission (Sandor et al, 1990). As a result, children and adolescents are 10 times more likely to be affected than adults.

With increasing age, tic-afflicted patients also gain better control over their tics and are often able to suppress them for minutes or up to several hours. However, after a period of suppression, patients often feel compelled to exhibit their tics with heightened intensity (Banaschewski et al, 2003). For this reason some children may be able to suppress their tics over the course of the school day but, as soon as the child arrives at home, tics reappear with more intensity and the feelings of heightened tension generated by the suppression of tics will temporarily fade.

The severity of the tic disorder during childhood only has a limited predictive value concerning the illness in adulthood. A poor prognosis is usually associated with:

- Familial history
- Existence of vocal or complex tics
- Comorbid hyperkinetic disorder
- Obsessive-compulsive symptoms
- Aggressive behavior against self or others.

Spontaneous remission of chronic simple or multiple tics occurs in 50% to 70 % of cases and 3% to 40% for Tourette syndrome (Erenberg et al,1987).



Click on the picture to view a video clip showing a variety of tics (3:13)

ETIOLOGY AND RISK FACTORS

Although the cause of primary tic disorders has not been conclusively determined, it is widely assumed to be the result of an interaction of genetic, neurobiological and psychological factors as well as environmental influences. A dysregulation within cortico-striato-thalamo-cortical circuits with deviations within the dopaminergic and serotonergic systems is believed to be responsible for the occurrence of tics. It seems that overactivity of the dopaminergic system in the basal ganglia leads to deficient subcortical inhibition and impaired automatic control of movement, which then clinically presents itself as motor or vocal tics (Leckman et al 1997; Singer, 2011).

A familial predisposition is as a risk factor. Heritability has been estimated to be around 50 % (Singer & Walkup, 1991). Various prenatal, perinatal and postnatal factors are considered possible factors that increase the risk. They include premature birth, perinatal hypoxia, low birth weight as well as excessive nicotine and caffeine consumption by mother during pregnancy. On rare occasions tics may develop as secondary symptom of tumors, poisoning, infection, head trauma or vascular disease (Burd et al, 1999; Mathews et al, 2006) .

Medical imaging techniques have determined that, on a neuroanatomical level, patients with tics show a reduced volume of the basal ganglia as well as the corpus callosum, but heterogeneity of study samples in terms of several confounders (e.g., long-term use of medication, tic performance and suppression over years) prevents firm conclusions. Furthermore, deviation of glucose metabolism in the basal ganglia, prefrontal and the somatic sensorimotor cortex, insula and

temporal lobe has become apparent. Apart from dopaminergic overactivity, other neurotransmitters implicated include dysfunctions within the serotonergic and noradrenergic systems.

In terms of psychosocial factors, poor child rearing techniques have been ruled out as risk factor. However, environmental influences, first and foremost psychosocial stress, undoubtedly modulate tic severity. Experiences that cause fear, emotional trauma and social pressure generally result in an exacerbation of tics.

TICS

Tics are sudden, abrupt, fast movements comprising various muscle groups, with or without vocal utterances, which occur involuntarily. Tics are brief but repetitive – though not rhythmic – and usually appear in short bursts or even series. They may be classified according to the degree of complexity (simple, complex) as well as their quality (motor, vocal) (Rothenberger et al, 2007).

Motor tics range from simple, sudden movements such as eye blinking or grimacing, to complex behavioral patterns, for example crouching down or hopping. In extreme cases, complex motor tics may present themselves as obscene gestures (referred to as *copropraxia*; e.g., pulling trousers down) or even have an element of self-harm (e.g., hitting oneself in the head). In some cases the afflicted person is compelled to repeat or imitate a movement observed in another person (*echopraxia*).

Vocal or phonic tics are involuntary utterances of sounds, noises, sentences or words. A simple vocal tic may be a slight coughing, clearing of throat, wheezing, squeaking or loud shouting. More complex vocal tics involve syllables, words or sentences. Coprolalia is the utterance of obscene or aggressive words or sentences. Coprolalia occurs seldom, in less than 20% of persons affected by Tourette disorder (Rothenberger et al, 2007). In other cases sufferers feel compelled to repeat their own previously spoken words (palilalia – it is called echolalia if they repeat words previously spoken by someone else).

By the age of 10 or 11 years, children begin to report a premonitory urge. This can be any kind of sensation, typically a tickling, itching or prickling feeling, in the area of the muscle groups involved, announcing the imminent occurrence of a tic (Steinberg et al, 2010).

Table H.2.2 Common motor and v	ocal tics.
Motor Tics	Vocal Tics
 Eye blinking Rolling of eyes Grimacing Shaking of head Twitching of shoulders Twitching of torso and pelvis 	 Coughing Throat clearing Sniffing Whistling Grunting Animal sounds
Twitching of abdomenMovements of the hands and armsMovements of the feet and legs	 Uttering of syllables Uttering of words Shouting

DIAGNOSIS

A detailed medical history should be obtained from birth onwards. Additionally, standardized questionnaires may be used. The Child Behavior Checklist (Achenbach, 1991) can be employed to obtain information concerning possible comorbid disorders (see Chapter A.5). The Strengths and Difficulties Questionnaire (Goodman, 1997) can also be recommended for this purpose (see Chapter A.5). Tic-specific or semi-structured interviews include the *Yale Global Tic Severity Scale* (YGTSS) (Leckman et al, 1989) and the *Tourette's Syndrome Severity Scale* (TSSS) (Walkup et al, 1992). Parental or self-rating can be done using the *Yale Tourette Syndrome Symptom List-Revised* (TSSL-R) (Leckman et al, 1989).

A thorough physical and neurological examination should be conducted, including an EEG. The main purpose for this is to exclude other possible illnesses that could cause the symptoms. Usually no further tests, such as an MRI, are necessary unless there are pathological findings. ECG, thyroid function tests or other procedures (e.g., metabolic tests) are not necessary in the absence of abnormal findings.

Tests of cognitive ability are not necessary either unless there is indication of learning problems. Completing questionnaires provides a good opportunity to observe the patient in a challenging situation, even though patients are often able to suppress tics for a certain period so that the true extent of the symptoms may not be observed.

Differential diagnosis and comorbidity

Specific circumstances may cause variation of tic symptoms. Emotional states such as fear, joy or tension frequently lead to an increase. Distractions, an occupation requiring high concentration and consumption of cannabis or alcohol

2010) Aspect of tics	Disorder – differential diagnoses
Preoccupation with tic control	Attention problem
Tic repetition	Obsessive-compulsive phenomena
"Exaggerated" tic1	Psychogenic origin
Monotonous tic	Stereotypy
Eye rolling	Absence
Rapid shuffling steps	Akathisia, juvenile Parkinson, compulsion
Distortions and similar ²	Dystonia/ Dyskinesia
Convulsive grimacing	Blepharospasm
"Jerky" tics	Chorea
"Shuddering" tics	Myoclonus
Tics during sleep	Restless legs, epilepsy, parasomnias
¹ This could be a movement or sound per lacking the suddenness or uncontrollabili ² This would involve movements of a more	formed in an over-emphasized manner, therefore ty of a typical tic. e coiling or writhing nature.

often associated with tic disorders
% of children with tic disorder affected
40 – 60
40 - 70
25 – 40
Around 50
12 – 44

may lead to a decrease. Tics hardly ever interfere with intentional movements such as cycling. It is possible for tics to appear during any of the sleep stages, albeit with reduced frequency, intensity and complexity. Due to the aforementioned characteristics, it is possible to differentiate tic symptoms from most other movement disorders (see table H.2.3).

Approximately 65 % of children and adolescents with chronic motor or vocal tic disorder have a comorbid condition (Conelea et al, in press). Around 90% of those with TS develop one or more psychiatric disorders (Freeman, 2007). The probability of having a comorbid disorder increases with the severity of tics, early onset and familial loading.

TREATMENT

Psychoeducation

Psychoeducation, involving the patient as well as relevant caregivers, should be provided at the beginning of treatment. Further, individual causal factors and options for treatment should be discussed. Referral to self-help groups is also useful. Treatment is usually delivered as an out-patient; inpatient treatment can be necessary in severe cases requiring more extensive investigations, when severe comorbid disorders are present or to monitor and achieve optimal drug treatment. Figure H.2.2 shows a decision tree (Roessner et al, 2011).

Psychoeducation involves providing detailed information to the relevant persons, in the case of young people this usually will involve parents and teachers. Information should be provided regarding the disorder, its course, investigations and options for treatment. Information which often is of use to teachers involves recommending allowing the child to sit exams on their own or to be permitted to leave the classroom for short periods – to lessen the urge to release the tics.

In cases of mild severity – taking into account the high rate of spontaneous remission – psychoeducation is all that is required. For this reason it makes sense to adopt a "wait-and-see" approach, keeping a watchful eye on recurrences or possible comorbid disorders (Wanderer et al, 2012).

Psychotherapy

Cognitive behavioral methods are the most effective psychotherapeutic intervention. This treatment should be administered by trained professionals well

DBS: deep brain stimulation THC: Tetrahydrocannabinol yes. Inappear of coineraid diameteri si. Npington National behaviour therapy (Habit Roystsel training or Exposure and Impanse yes stein thesique) no Considerables of pharmacotherapy and behavious thorapy 400 The still with invading no the Destinent Convoluted with different agent yes. Physiological beaution. Afternative therapees as apacialisms curriers. Yes add with instruction for treatment 1000 destable: inclusion in (DAM, THE no

Figure H.2.2 Decision tree for the treatment of tic disorders including Tourette syndrome (Roessner et al, 2011).

versed in the complexities of the disorder. It may involve the following (Verdellen et al, 2011):

- For well-motivated and insightful patients, habit reversal training has
 been shown to be effective. Training comprises a set of techniques
 intended to help patients become aware of impending tics and
 practicing a competing response to inhibit or interrupt the tic. These
 techniques include relaxation training, contingency management and
 generalization training. To heighten tic awareness, methods such as:
 - Response description (patients learn to describe the topography of their tics and develop a detailed, usually written, description of each tic)
 - Response detection (patients receive feedback concerning the occurrence of a tic, until they can detect the target behavior unassisted)
 - Early warning procedures (patients practice identifying the early signs of a tic, such as specific urges, sensations or thoughts) and
 - Situation awareness (patients describe people, places or situations in which the tics occur most commonly) are included in the training.
 - Competing response training involves the patient learning to purposefully initiate a tic for one to three minutes or until the urge to perform the tic has disappeared.
- Exposure and response prevention is based on the association of a premonitory urge followed by the vocal or motor tic, which results in the relief of the urge sensation. The aim is to break the association between the urge and the resultant tic, which according to learning theory has been strengthened over time. By confronting the patient with the premonitory urge over a longer period (exposure) and having them resist giving in to it (response prevention), the patients would learn to endure the urge without having to act out the tic (habituation). Patients are also encouraged to self-monitor symptoms by recording times and situations in which tics occur over certain periods to ascertain when and where tics are most frequent.
- *Massed (negative) practice* involves intentionally and repeatedly acting out the tic in an effortful and rapid way over a certain period with short rests in between. The long-term effectiveness of this seems limited but can help patients if they are about to enter situations which require tic-free appearance (i.e., going to the cinema).
- Relaxation training is assumed to help reduce tics because tic intensity often increases in times of stress and anxiety. Relaxation training includes progressive muscle relaxation, imagery, autogenic training or deep breathing and is mostly applied as one part of a multi-modal treatment plan. In terms of effectiveness, Peterson and Azrin (1992) found that tics were reduced by 32% with relaxation training, by 55% with habit reversal training and by 44% with self-monitoring techniques.

- Contingency management, again as a part of a multi-modal program, seeks to positively reinforce tic-free intervals (e.g., through tokens, praise or demonstration of affection) and to ignore tics. According to learning theory this should result in a lessening of the behavior (in this case, the occurrence of tics). Because this method is usually incorporated in multi-component treatment packages, it has been difficult to assess the value of this specific technique.
- Sometimes the presence of a tic disorder in a child may result in significant problems among family members. In such cases family therapy should be recommended.

Medication

There is good empirical evidence supporting the use of a variety of medications for Tourette syndrome (see below). However, medication for Tourette syndrome is often prescribed "off-label". For instance, the only drug approved for tics in Germany is haloperidol, which on current evidence is considered only a medication of third choice. Pharmacological treatment is recommended when tics result in significant subjective discomfort, such as muscular pain or physical injury, ongoing social problems (e.g., isolation or bullying), emotional problems, or significant functional impediment, typically in academic performance (Roessner et al, 2011). The aim is to achieve the best balance between maximum benefit and minimum side effects. It is not to be expected that tics will disappear completely with medication; at best, symptoms will be alleviated.

Before initiating pharmacological treatment, the following investigations should be carried out: blood and liver function tests, prolactin levels, ECG, EEG, as well as physical and neurological examinations (to establish a baseline, exclude cardiac contraindications, including long QT syndromes, other physical illnesses or potential contraindications for the use of medication). Additionally, it is important to assess whether the tic disorder or another comorbid disorder is causing the greatest impairment, in order to determine which of the disorders should be primarily treated. For instance, treating comorbid ADHD can result in improved ability to suppress the tics without having to specifically treat them – conversely, psychostimulant drugs may rarely worsen the tics.

Generally speaking, medication should start slowly, with effectiveness and tolerability being assessed at regular intervals. Once optimal dosage has been ascertained, medication should be taken regularly for at least one year before considering a discontinuation. At the very latest, medication should be reduced in late adolescence to ascertain whether continuation is necessary, taking into account the high rates of spontaneous remission. Table H.2.5 summarizes the European recommendations about medication for tic disorders.

Haloperidol is the only medication officially approved for the treatment
of tic disorders in Europe (from the age of three years). Haloperidol
has strong antidopaminergic action and results in a reduction of tics
in approximately 80 % of cases. However, adverse reactions such
as extrapyramidal symptoms occur quite frequently, which makes
haloperidol not the treatment of first choice.

		Level of	Starting dosage	Therapeutic	Common adverse	Investigations at start and
Medication	ū	evidence	(bw)	range (mg)	effects	during follow up
Alpha-adrenergic	Clonidine	∢	0.05	0.1-0.3	Orthostatic hypotension •	Blood pressure
agonists	Guanfacine	A	0.5-1.0	1.0-4.0	Sedation, sleepiness	ECG
First generation	Haloperidol	A	0.25-0.5	0.25-15.0	• EPS • Sedation	Blood count ECG Weight
antipsychotics	Pimozide	A	0.25-0.5	0.25-15.0	Increased appetite and weight	Transaminases Neurologic status Prolactine
	Aripirazole	O	2,50	2.5-30	• Sedation	Blood count
	Olanzapine	O	2.5-10	2.5-10	• Akathisia • • • • • • • • • • • • • • • • • • •	Blood pressure
Second generation antipsychotics	Quetapine	O	100-150	100-600	Headache	Weight FCG
	Risperidone	∢	0.25	0.25-6.0	 Increased appetite, weight 	Transaminases
	Ziprasidone	٨	5.0-10.0	5.0-10.0	Orthostatic hypotension	Blood sugar and lipids
Benzamides	Sulpiride	В	50-100 (2mg/kg)	2-10 mg/kg	Problems with sleep Agitation Increased appetite	Blood count ECG Weight, Transaminases
	Tiapride	Ф	50-100 (2mg/kg)	2-10 mg/kg	Sedation Increased appetite	Prolactine Electrolytes
EPS: extrapyramidal symptor	ns. Evidence level:	A, >2 randomizec	l controlled trials; B, 1 ra	ndomized controlled	EPS: extrapyramidal symptoms. Evidence level: A, >2 randomized controlled trials; B, 1 randomized controlled trial; C, anecdotal (case studies, open trials).	open trials).

- *Tiapride* is a selective D2 receptor antagonist that shows virtually no antipsychotic action. It has a good side effect profile and is well tolerated with few extrapyramidal symptoms. The most frequent adverse reactions are drowsiness, moderate transient hyperprolactinemia and weight gain. There is no evidence of negative effects on children's cognitive performance. Tiapride is currently the first-choice medication for treatment of Tourette syndrome in Germany.
- *Risperidone* is a second generation antipsychotic agent with a high affinity for D2 and 5-HT2 receptors. Efficacy is similar to that of haloperidol but with a more favorable side effect profile (see Table H.2.5).
- Aripiprazole has shown promising effects specifically in patients who had not responded to, or had not tolerated well other medications. Aripiprazole has a high affinity for D2 receptors but, in contrast to other second generation antipsychotics, it is also a partial agonist of 5HT1A receptors and a potent antagonist at 5HT2A receptors. This profile has raised hopes that it may be better than the other drugs (Roessner, 2011). It also has the advantage that weight gain is low. Nausea and sedation are the most frequently reported adverse effects.

Although the best evidence from clinical trials is still that for the typical antipsychotics haloperidol and pimozide, European clinical practice has gradually substituted these substances with atypical antipsychotics, foremost risperidone. Availability of and experience with specific medications, however, also plays a role in the choice. In the German-speaking world, tiapride is regarded as the first choice drug in the treatment of tic disorders in children and adolescents (Rothenberger et al, 2007). Although evidence is comparatively limited, Roberston and Stern (2000) also recommend tiapride as well as sulpiride in their review of treatment for tic disorders, due to their balance of efficacy and tolerability. Aripiprazole has shown potential regarding efficacy in refractory cases. There is, however, a lack of placebo-controlled studies for this medication.

Treating Tourette syndrome comorbid with other disorders

When there are comorbid psychiatric disorders and Tourette syndrome, it should always be ascertained which of the presenting conditions is causing the greater impairment. Treating one disorder frequently has a positive effect on the other and may render further specific treatment unnecessary.

Attention deficit hyperactivity disorder (ADHD)

If ADHD is comorbid with a tic disorder, the former may be treated with psychostimulants, such as methylphenidate. There has been a longstanding argument about whether psychostimulants may cause, trigger or worsen tics in these cases and, therefore, whether they should be contraindicated in these circumstances. Recent studies have shown that in most cases psychostimulants do not lead to an exacerbation of tics (Pringsheim & Steeves, 2011). Treating patients with atomoxetine or clonidine has proven effective as long as the Tourette syndrome is only of mild to moderate severity (Roessner et al, 2011). These two medications mainly reduce ADHD symptoms only having a marginal effect on

tics. Should the aforementioned medication have little effect on tics, the addition of risperidone can be considered. Alternatively, ADHD symptoms may be treated with methylphenidate, which can be combined with risperidone if necessary.

Emotional disorders

In cases presenting with mild to moderate depressive or anxious symptoms comorbid with Tourette syndrome, pharmacological treatment solely with sulpiride can be considered. Sulpiride has positive effects on tics as well as the comorbid emotional problems with few extrapyramidal symptoms and vegetative adverse reactions (Roessner et al, 2011), with the exception of galactorrhea.

Another option for treating Tourette syndrome with comorbid depression or obsessive-compulsive disorder is using a selective serotonin reuptake-inhibitor (SSRI). Antipsychotic drugs can be prescribed in combination with SSRIs in cases of moderate to severe tic symptoms.

Alternative medicine treatments

Substantial anecdotal evidence exists concerning the benefits of physical activity (rhythmic sports, such as swimming) and recreational activities in general. Patients should be informed and encouraged accordingly. There is no evidence that diet, vitamins or mineral supplements as well as hypnosis are of benefit and should not be recommended.

REFERENCES

- Achenbach T (1991). *Manual for the Child Behavior*Checklist/4-18 and 1991 Profile. Burlington: University of Vermont, Department of Psychiatry.
- American Psychiatric Association (1994). *Diagnostic and Statistical Manual of Mental Disorders*, 4th ed. Washington: American Psychiatric Association.
- Banaschewski T, Woerner W, Rothenberger A (2003).

 Premonitory sensory phenomena and suppressibility of tics in Tourette syndrome: developmental aspects in children and adolescents. *Developmental Medicine and Child Neurology*, 45:700-703.
- Burd L, Severud R, Klug MG et al (1999). Prenatal and perinatal risk factors for Tourette disorder, *Journal of Perinatal Medicine*, 27:295-302.
- Conelea CA, Woods DW, Zinner SH et al (in press). The Impact of Tourette syndrome in adults: Results from the Tourette syndrome impact survey. *Community Mental Health Journal*.
- Erenberg G, Cruse RP, Rothner AD (1987). The natural history of Tourette syndrome: a follow-up study', *Annals of Neurology*, 22:383-385.
- Freeman RD (2007). Tic disorders and ADHD: answers from a world-wide clinical dataset on Tourette syndrome. European Child & Adolescent Psychiatry, 16(supp1):15-23

- Goodman R (1997). The Strengths and Difficulties Questionnaire: a research note. *Journal of Child Psychology and Psychiatry*, 38:581-586.
- Kerbeshian J, Burd L (1992). Epidemiology and comorbidity. The North Dakota prevalence studies of Tourette syndrome and other developmental disorders. Advances in Neurology, 58:67-74.
- Leckman JF, Peterson BS, Anderson GM et al (1997).

 Pathogenesis of Tourette's syndrome. *Journal of Child Psychology and Psychiatry*, 38:119-142.
- Leckman JF, Riddle MA, Hardin MT et al (1989). The Yale Global Tic Severity Scale: initial testing of a clinicianrated scale of tic severity. *Journal of the American* Academy of Child & Adolescent Psychiatry, 28:566-573.
- Leckman JF, Zhang H, Vitale A et al (1998). Course of tic severity in Tourette syndrome: the first two decades. *Pediatrics*, 102:14-19.
- Mathews CA, Bimson B, Lowe TL et al (2006). Association between maternal smoking and increased symptom severity in Tourette's syndrome. *The American Journal of Psychiatry*, 163:1066-1073.
- O'Rourke JA, Scharf JM, Platko J et al (2011). The familial association of Tourette's disorder and ADHD: the impact of OCD symptoms. *American Journal of Medical Genetics. Part B, Neuropsychiatric Genetics*, 156B:553-560.

- Peterson AL, Azrin NH (1992). An evaluation of behavioral treatments for Tourette syndrome. *Behaviour Research and Therapy*, 30:167-174.
- Pringsheim T, Steeves T (2011). Pharmacological treatment for Attention Deficit Hyperactivity Disorder (ADHD) in children with comorbid tic disorders. *Cochrane Database of Systematic Reviews*, no 4:CD007990.
- Robertson MM (2008). The prevalence and epidemiology of Gilles de la Tourette syndrome. Part 2: tentative explanations for differing prevalence figures in GTS, including the possible effects of psychopathology, aetiology, cultural differences, and differing phenotypes. *Journal of Psychosomatic Research*, 65:473-486.
- Robertson MM, Eapen V, Cavanna AE (2009). The international prevalence, epidemiology, and clinical phenomenology of Tourette syndrome: a cross-cultural perspective. *Journal of Psychosomatic Research*, 67:475-483.
- Robertson MM, Stern JS (2000). Gilles de la Tourette syndrome: symptomatic treatment based on evidence. *European Child & Adolescent Psychiatry*, 9 (supp 1):I60-175.
- Roessner V, Banaschewski T, Rothenberger A (2004). [Therapy of tic-disorders]. Zeitschrift Für Kinder- Und Jugendpsychiatrie Und Psychotherapie, 32:245-263.
- Roessner V, Plessen KJ, Rothenberger A et al (2011). European clinical guidelines for Tourette syndrome and other tic disorders. Part II: pharmacological treatment. European Child & Adolescent Psychiatry, 20:173-196.
- Roessner V, Wanderer S (2010). [Tic- Störungen in der Kinderarztpraxis]. PÄD Praktische Pädiatrie, 16:179-183
- Rothenberger A, Banaschewski T, Roessner V (2007). [Tic-Störungen. In: Deutsche Gesellschaft für Kinder- und Jugendpsychiatrie PuP (ed) Leitlinien zur Diagnostik und Therapie von psychischen Störungen im Säuglings-, Kindes- und Jugendalter.] Köln: Deutscher Ärzteverlag.

- Rothenberger A, Roessner V, Banaschewski et al (2007).

 Co-existence of tic disorders and attention-deficit/hyperactivity disorder-recent advances in understanding and treatment', European Child & Adolescent Psychiatry, 16 (supp 1):1-4.
- Sandor P, Musisi S, Moldofsky H et al (1990). Tourette syndrome: a follow-up study. *Journal of Clinical Psychopharmacology*, 10:197-199.
- Singer HS (2011). Tourette syndrome and other tic disorders. In PJ Vinken, GW Bruyn (eds) *Handbook of Clinical Neurology*, 100:641-657.
- Singer HS, Walkup JT (1991). Tourette syndrome and other tic disorders. Diagnosis, pathophysiology, and treatment. *Medicine*, 70:15-32.
- Staley D, Wand R, Shady G (1997). Tourette disorder: a crosscultural review', Comprehensive Psychiatry, 38:6-16.
- Steinberg T, Shmuel Baruch S, Harush A et al (2010). Tic disorders and the premonitory urge. *Journal of Neural Transmission*, 117:277-284.
- Verdellen C, van de Griendt J, Hartmann A (2011). European clinical guidelines for Tourette syndrome and other tic disorders. Part III: behavioural and psychosocial interventions, European Child & Adolescent Psychiatry, 20:197-207.
- Walkup JT, Rosenberg LA, Brown J et al (1992). The validity of instruments measuring tic severity in Tourette's syndrome. Journal of the American Academy of Child and Adolescent Psychiatry, 31:472-477.
- Wanderer S, Roessner V, Freeman R et al (2012). Relationship of obsessive-compulsive disorder to age-related comorbidity in children and adolescents with Tourette syndrome. *Journal of Developmental and Behavioral Pediatrics*, 33:124-133.
- World Health Organisation (1996). Multiaxial Classification of Child and Adolescent Psychiatric Disorders: The ICD-10 Classification of Mental and Behavioural Disorders in Children and Adolescents. Cambridge: Cambridge University Press.